

### September 2011

For the most current product/pricing information on Anvil products, please visit our website at www.anvilintl.com.











# Oil & Gas Products

BUILDING CONNECTIONS THAT























Anvil International is building the most advanced
Grooved Piping Resource in the industry. We seek to
set a new standard in Product Performance, Customer
Service, and Technical Support. Our Value Proposition is
clear. The Gruvlok team will meet and surpass Industry
Requirements in Manufacturing, Distribution, and Service
in Support of Every Customer – Every Time.















#### **TABLE OF CONTENTS**

Gruvlok® Valves	Fig. 10028	Oil Field Couplings
Series 7500 Ball Valves4	Fig. 15028	Carbon Steel Merchant Couplings 14
Series 7700 Valves4	Fig. 100C8	JB Smith Sub & Comb. Couplings 14
	Fig. 200C8	API Line Pipe Couplings14
Swages, Bull Plugs, Tubing & Casing	Fig. S1A8	1 1 - 0
Nipples	Fig. 3L S1A8	Forged Steel Fittings and Nipples
Bull Plugs5	8	Forged Steel Fittings15
Line Pipe Swages5	Gruvlok® Couplings	Steel Pipe Nipples15
Oil Country Swages5	Fig. 7004 HPR Coupling9	IPC Coatings15
Tubing Nipples5	Fig. 7004 EG Coupling9	•
Casing Nipples5	Fig. 7305 HDPE Coupling9	Anvil Pipe Hangers
0 11	Fig. 7307 HDPE Transition Coupling10	Fig. 264 Pipe Stanchion16
Catawissa® Wing Unions	Fig. 7401 Rigidlok Coupling10	Fig. 259 Pipe Stanchion Saddle 16
Fig. 1007	Fig. 7000 Lightweight Flexible	Fig. 295 Double Bolt Pipe Clamp 16
Fig. 2007	Coupling10	Fig. 46 Universal Trapeze Assembly16
Fig. 2027	Fig. 7400 RigidLite™ Coupling 10	8
Fig. 2067	Fig. 7005 Roughneck™ Coupling 10	Anvil-Strut
Fig. 2117	Fig. 7003 Hingelok™ Coupling10	Strut and Strut Fittings17-18
Fig. 3007	Fig. 7010 Reducing Coupling11	8
Fig. 3017		Anvil Design Services 19
Fig. 4007	Gruvlok® Fittings	<b>Gruvlok Gasket Selection Guide20</b>
Fig. 6007	Fig. 7012 Flange11	<b>Gruvlok Tools</b> 21
Fig. 6028	Gruvlok High Pressure End Guard Fittings 11	Terms and Conditions22
Fig. 6078	Gruvlok Plain-End Fittings11-13	
	0	

#### INDUSTRY AND GOVERNMENT STANDARDS & APPROVALS



ABS



U. S. Coast Guard - Approves each vessel individually

American Bureau of Shipping















ANSI	American National Standards Institute	COE	Corps of Engineers: CEGS 15000
AWWA	American Water Works Association:C-606	FAA	Federal Aviation Administration:
API	American Petroleum Institute: API Std.5L, Sect.7.5		HVAC, Plumbing, Fire Protection
ASHRAE	American Society of Heating, Refrigerating and Air Conditioning Engineers	FHA	Federal Housing Administration
ASME	American Society of Mechanical Engineers:	GSA	General Services Administration:15000 Series
	Power Piping, B-31.1;Chemical Plant and Petroleum Refinery Piping, B-31.3;Refrigeration Piping, B-31.5; Building Services Piping, B-31.9; Slurry Pipelines, B-31.11	MIL	Military Specifications: MILP-10388 Fittings;MIL-C-10387 Couplings; MIL-P-11087A(CE) Steel Pipe, Grooved MIL-I-45208 Inspection Procedure
ASTM	American Society of Testing and Materials:F-1476, F-1387	NASA	National Aeronautics and Space Administration:15000 Series
BBA	British Board of Agrement	NAVFAC	Naval Facilities Engineering Command:NFGS 15000 Series
CDF	California State Fire Marshal	NIH	National Institute of Health (Dept. of Health):15000 Series
CSA	Canadian Standards Association:B-242	TVA	Tennessee Valley Authority:Fire protection, storm drains
FM	Factory Mutual Engineering Corp.	VA	Veterans Affairs :15000 Series
IAPMO	International Association of Plumbing & Mechanical Officials		
LLOYD 'S	Lloyd 's Register of Shipping	Worldwid	
MEA	Materials &Equipment Acceptance	BV	Bureau Veritas
NFPA	National Fire Protection Association	DNV	Det Norske Veritas
NY-BSA	New York Board of Standards and Appeals	U	ng Fire Services Board
NSF	NSF International		and Insurance Council
SBCCI	Southern Building Code Congress International:		and Building Act. (1991)
	Standard Plumbing and Mechanical Code	SSL	Scientific Services Laboratory
UL	Underwriter 's Laboratories, Inc.		s Australia
ULC	Underwriter 's Laboratories of Canada	VdS	Verband der Sachversicherer e. V.
	Bureau of Marine Inspection:Salt and fresh water, oil transfer	LPC	Loss Prevention Council
C J:	Bureau of Public Roads;Div. of Bridges:Drain lines and bridge crossings	WRC	Water Research Council
canadiai	n Coast Guard	DVGW	Deutscher Vereindes Gas und Wasserfaches e. V.

	Steel Pipe, Grooved MIL-I-45208 Inspection Procedure
NASA	National Aeronautics and Space Administration:15000 Series
NAVFAC	Naval Facilities Engineering Command:NFGS 15000 Series
NIH	National Institute of Health (Dept. of Health):15000 Series
TVA	Tennessee Valley Authority:Fire protection, storm drains
VA	Veterans Affairs :15000 Series
Worldwide	
BV	Bureau Veritas
DNV	Det Norske Veritas
Hong Kong	g Fire Services Board
New Zeala	nd Insurance Council
New Zeala	nd Building Act. (1991)
SSL	Scientific Services Laboratory
Standards	Australia
VdS	Verband der Sachversicherer e. V.
LPC	Loss Prevention Council
WRC	Water Research Council
DVGW	Deutscher Vereindes Gas und Wasserfaches e. V.
BBA SM	Board of Agremont

# **CRUVLOK** Valves



#### **Gruvlok Series 7500 Ball Valves**

Gruvlok Series 7500 Ball Valve line consists of 2" to 6" standard port 2-way valves, and full port diverter valves. All valves are available in several configurations to address a broad spectrum of application requirements. Pressure ratings of 740 psig CWP in a ductile iron body and 720 psig CWP in a stainless steel body.

The Series 7500 carries a generous factor of safety for pressure retention and stem strength, blow-out proof stem design, excellent seat performance, low operation torque, and high Cv. A rugged handle is provided as standard — an integral actuation mounting is included to accommodate automation.

The standard construction is NACE compliant, with ASTM A-395 ductile iron body and end, chrome plated carbon steel trim, PTFE seats and fluorocarbon stem and body seals. The DI valve is available with 316 stainless ball and stem.

The all stainless steel valves, available in 2-way and 3-way diverter arrangements, incorporate additional features for more demanding applications. These valves include standard PTFE seats, live loaded PTFE chevron stem seals, and lock-out provisions.

#### **Gruvlok Series 7700 Valves**

For use in grooved end pipe systems Sizes: 2"-12"

#### FEATURES:

- 300 psi bubble-tight shutoff with Dead-End Service at full rated pressure.
- Constant DISC-TO-SEAT loading provided by unique spherical bore of disc seat area.
- Increased valve life with low operating torques.
- Thin profile disc provides outstanding flow characteristics and precise flow control.
- · Strong stem to disc connection for unparalleled durability
- Secure one-piece ductile body for strength and impact resistance.
- Versatile nylon coated body inside and out for full corrosion protection.
- Elastomer encapsulated disc provides excellent chemical resistance for a range of applications.
- EPDM or Nitrile disc coatings standard with other body coating options available
- · Standard lockable handle of ductile iron and plated steel for sturdiness







# Swages, Bull Plugs, Tubing & Casing Nipples

J.B. Smith is the leading manufacturer of oil country tubular fittings, swages, and bull plugs. J.B. Smith is dedicated to a continuous quality improvement process to help maximize all aspects of the company to service our customers.

#### **Full Traceability:**

All J.B. Smith swages, bull plugs, tubing and casing nipples, and chambers are traceable to the original mill test report. To ensure the traceability all fittings are steel stamped as follows:

#### **Material Specifications:**

WPB S9 (Line Pipe Only) J-55, N-80 etc.

#### Raw Material Code:

Each is stamped with a three letter code for identifying raw material type, details of purchase, and mill test report.

#### **Heat Treatment:**

When marked WPB S9 an acceptable heat treatment is understood to have been performed. Fittings cold or hot formed from pipe bear an additional two letter code for final heat treatment traceability.

All J.B. Smith manufacturing conforms to the following specifications:

API 5B-Threaded

API 5CT -License End Finishings

ANSI B16.9 -Weld Bevels

MSS-SP-95-Swages and Bull Plugs

ASTM A234-WPB-2000 -**Heated Treatment Raw Material** 

ASTM B633 Type III -Zinc Electroplate CHARPY IMPACT -As Required N.A.C.E. - MR-01-75 -As Required D.N.V. -As Required

Depend on J.B. Smith for excellent services, high quality fittings, and full traceability.

### **Bull Plugs**

Sizes range  $\frac{3}{4}'' - 10^{3}/\frac{4}{4}''$ .

2" and smaller bull plugs are manufactured out of cold drawn bar, which is heat treated in accordance with ASTM A234.

21/2" - 103/4" bull plugs are manufactured out of A106 Grade B seamless pipe using J.B. Smith's unique spinning process, which ensures uniform wall thickness. Bull plugs are available in standard, extra heavy, double extra heavy, schedule 160, or solid. All Smith bull plugs can be tapped. End finishes available are current API threads, beveled for weld, square cut (socket weld) or grooved.





### **Line Pipe Swages**

Sizes range 1/8" - 10". Swages are manufactured out of A106 Grade B seamless pipe or cold drawn bar, which is heat treated in accordance with ASTM A234. Choice of raw material is dependent on size and reduction. Swages are manufactured in standard, extra heavy, double extra heavy or schedule 160. End finishes available are current API threads, beveled for weld, square cut (socket weld) or grooved. All line pipe swages are available concentric and eccentric.

#### Oil Country Swages

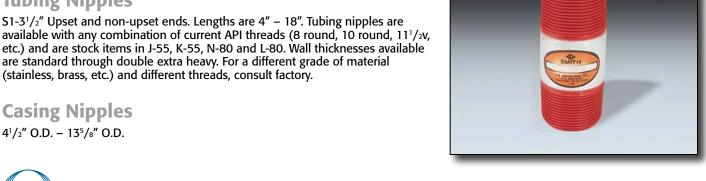
2" and up 8 R.D. Through 103/4" O.D.

#### **Tubing Nipples**

available with any combination of current API threads (8 round, 10 round, 11<sup>1</sup>/<sub>2</sub>v, etc.) and are stock items in J-55, K-55, N-80 and L-80. Wall thicknesses available are standard through double extra heavy. For a different grade of material (stainless, brass, etc.) and different threads, consult factory.

#### **Casing Nipples**

4<sup>1</sup>/<sub>2</sub>" O.D. - 13<sup>5</sup>/<sub>8</sub>" O.D.







Catawissa has been a leading manufacturer of quality industrial Forged Steel and Oilfield Wing Unions since 1942. Our Oilfield Wing Union products range in size from 1" to 16" and include the standard ball and cone design plus our unique Figure 300 Flat Face design, where space and pipe line separation are a consideration.

#### **Full Traceability:**

All Catawissa Oilfield Wing Unions are fully traceable and are available with complete mill certifications upon request.

#### Interchangeability:

All Catawissa Oilfield Wing Unions are machined to rigid quality standards ensuring that like components of the same size, figure number and pressure rating are fully interchangeable in the field. Catawissa Oilfield Unions are interchangeable with most leading union manufacturers.

#### **Full Range of End Connections:**

Catawissa Oilfield Wing Unions are also available in threaded ends as well as butt weld and non-pressure seal ends. When you choose Catawissa you receive the utmost in quality, the widest selection and unmatched on-time deliveries.

#### **Product Availability Quick Reference Chart**

	Standard	Pipe Size (in.)									
Fig No.	CWP Test	Test	1	11/4	1½	2	2½	3	4	6	8
i ig ivo.	SUB	NUT	I.	1 /4							
100	1,000	1,500				1	1	1	1	✓	1
200	2,000	3,000	1	1	✓	✓	✓	✓	✓		
202	2,000	3,000							1		
206	2,000	3,000	1	1	1	1	1	1	1	✓	
211	2,000	3,000	1			1					
300	2,000	3,000	1			1	1	✓	1		
301	3,000	4,500	1			1		✓			
400	4,000	6,000				1		✓	1		
600	6,000	9,000	1		1	1		✓	1		
602	6,000	9,000	1		1	1		✓	1		
607	6,000	9,000			1	1					
1002	10,000	15,000	1		1	1		✓	1		
1502	15,000	22,500				1		1			
100C	1,000	1,500				1					
200C	2,000	3,000	1			1					
S1A High Speed	3,000	4,500	1			1		1			
3L S1A Tri-Lug	3,000	4,500	1		1	1					



# Gatawissa Wing Unions Performance under Pressure



Figure 100 1,000 PSI CWP - 1,500 PSI Test

Sizes: 2" - 8" Low pressure service. Manifold and general service. Female threaded ends. 2" available with 8RD thread. Consult Factory.



Figure 200 2,000 PSI CWP - 3,000 PSI TEST

Sizes: 1" - 16"

A general purpose union. Threaded and butt weld ends available.



Figure 202 2,000 PSI CWP - 3,000 PSI TEST

Size: 4"

O-Ring seated dead-end cap. Perfect for transport and completion and stimulation services.



Figure 206 2,000 PSI CWP - 3,000 PSI TEST

Sizes: 1" - 10"

O-Ring in male sub for improved sealing. Available in threaded and weld ends.



Figure 211 2,000 PSI CWP - 3,000 PSI TEST

Sizes: 1", 2"

Insulating Union. Laminated rings provide full insulation from electrolytic corrosion. Total of 35 million Ohms resistance. O-Ring in male sub and seal ring female sub provide primary and secondary seals. All seal rings are field replaceable. Available in threaded and butt weld ends.



Figure 300 - Flat Face 2,000 PSI CWP - 3,000 PSI TEST

Sizes: 1" - 4"

Unique Flat-Face Design permits lateral removal of valves and fittings without line spreading.



Figure 301 3,000 PSI CWP - 4,500 PSI TEST

Sizes: 1", 2", 3"

Ideal Steam Service Union.



Figure 400 4,000 PSI CWP - 6,000 PSI TEST

Sizes: 2", 3", 4"

Ideal for manifold and pumping service. Available in threaded and weld ends.



Figure 600 6,000 PSI CWP - 9,000 PSI TEST

Sizes: 1" - 4"

Features bronze seat for primary seal to prevent rust and corrosion conditions in well servicing and drilling. Available in threaded and weld ends.



# Catawissa Wing Unions



Figure 602 6,000 PSI CWP - 9,000 PSI TEST

Sizes: 1" - 4"

Compact design is well suited for manifold service. Lip type elastomer seal protects the metal to metal seal. Seal design reduces line turbulence. Available in threaded and welded ends.



Figure 607 6,000 PSI CWP - 9,000 PSI TEST

Sizes: 11/2", 2"

Ideal for hot oil trucks and any application similar to Figure 602. Extended Subs allow for quick breakout on trucks and manifolds. metal to metal connection.



Figure 1002 10,000 PSI CWP - 15,000 PSI TEST

Sizes: 1" - 4"

Alloy steel forgings for use in high pressure manifold and treating iron connections. Field replaceable lip-type elastomer seal protects the metal to metal seal. Available in threaded and welded ends.



Figure 1502 15,000 PSI CWP - 22,500 PSI TEST

Sizes: 11/2", 2", 3"

Alloy steel forgings for use in high pressure manifold and treating iron connections. Field replaceable lip-type elastomer seal protects the metal to metal seal. Available in threaded and welded ends.



Figure 100C IMPORT
1,000 PSI CWP - 1,500 PSI Test

Size: 2" Lug Union

Ideal for low-pressure service. Manifold and general service. Female threaded ends.



Figure 200C IMPORT
2,000 PSI CWP - 3,000 PSI Test

Sizes: 1" & 2" Lug Union

General purpose union. Available in

threaded ends.



Figure S1A High Speed Union 3,000 PSI CWP - 4,500 PSI TEST

Sizes: 1, 2", 3"

3000# FS UNION. Female threaded ends.



Figure 3L S1A
Tri-Lug High Speed Union
3,000 PSI CWP - 4,500 PSI TEST

Sizes: 1, 1<sup>1</sup>/<sub>2</sub>", 2"

3000# FS UNION. Tri-Lug with female threaded ends.





#### **Gruvlok Couplings for Grooved End Pipe**

Gruvlok has grown from the early days of standard couplings and fittings to today's broad range of grooved product, plain end product, valving, pipe preparation tools, and various accessories.

- Provides flexibility above ground and below
- Reduces pipe assembly time 50% or more
- Provides union at every joint for easy retrofit and maintenance
- · Leak tight joints

Gruvlok couplings for grooved end pipe are available in nominal pipe sizes 1" through 30" and in metric sizes. The variety of of coupling designs provides a universal means for the connection of pipe, fittings, and pipe system components. The wide assortment of Gruvlok couplings and gaskets permits selection of the most suitable combination for a specific application, thus providing the most versatile and economical pipe installation.

#### **Material Specifications:**

#### **Housing:**

Ductile Iron conforming to ASTM A-536, Grade 65-45-12

#### Gaskets:

EPDM, Nitrile, Fluoro Elastomer, Silicone with properties as designated in accordance with ASTM D-2000 for each gasket grade. EG gaskets are available in high modulus Grade T Nitrile elastomer only.

### **Gruvlok Figure 7004 Coupling**

Is designed to provide the versatility of a grooved joint while providing a connection for rigid pipe joint applications. The Fig. 7004 coupling permits working pressure ratings up to 1000 psi (68.9 bar).

Working Pressure and End Load Values are based on grooved standard wall pipe. Fig. 7004 provides a basically rigid joint and does not allow for expansion or contraction.



Fig. 7004 with standard gasket





Available 2" - 12" nominal pipe sizes.

#### **Gruvlok Figure 7004 Coupling with EG® Gasket**

Uses the specially designed "END GUARD" gasket with "EG" grooved pipe. The "EG" gasket has a center rib that extends between the pipes to provide for pipe end protection, which makes it ideally suited for internally lined or coated pipe applications.

The Fig. 7004 Coupling with EG® Gasket permits working pressure ratings up to 2500 psi (172.4 bar). Working Pressure and End Load Values are based on "EG" cut grooved extra heavy steel pipe. Fig. 7004 provides a basically rigid joint and does not allow for expansion or contraction. Beveled end pipe should not be used with "EG" gaskets. 



Fig. 7004 with "EG" gasket

#### **Gruvlok Figure 7305 HDPE Coupling**

Is designed for mechanically joining HDPE (high density polyethylene) pipe and fittings. Each coupling uses four bolts to drive the sharply machined housing teeth into the outside of the pipe. The teeth are arranged in two banks, each bank consisting of at least two rows of spiral teeth. These effectively grip the pipe, providing a secure mechanical joint with pressure capabilities exceeding that of the HDPE pipe itself. Available in 2"-12" diameters.





# **Couplings**



#### **Gruvlok Figure 7307 HDPE Coupling**

Allows for transition from HDPE pipe or fittings to grooved end pipe prepared per Gruvlok standard cut or roll groove specifications for steel pipe or Gruvlok fittings. Machined teeth engage specifically grooved steel pipe or fittings. The banks of teeth on one side of the housing are positioned away from the gasket, enhancing the sealing capability of the gasket. Temperature and pressure capabilities exceed the highest temperature and pressure ratings of the HDPE pipe. Available 2" – 12" nominal pipe sizes.

#### **Gruvlok Figure 7401 RigidLok™ Coupling**

The Fig. 7401 Rigidlok Coupling installation is fast and easy: remove only one nut and swing the housing over the gasket and into the grooves. The exclusive Guidelok® feature automatically separates the grooved pipe ends and guides the coupling into position as the bolts are tightened. Precisely sized and oriented tines in the housing key section firmly grip the pipe. The combination of these designed in features produces a secure, rigid pipe joint connection. This coupling is an ideal connector for pumps, valves and fiberglass applications that require a rigid connection. Available 1½" – 24" nominal pipe sizes.





#### **Gruvlok Figure 7000 Lightweight Flexible Coupling**

Has a working pressure ratings up to 600 psi (41.4 bar).

Fig. 7000 coupling is designed for applications requiring moderate internal pressures. The Fig. 7000 coupling is approximately 30% lighter in weight than the Fig. 7001 Coupling. Superior performance in FRAC and cement applications. Available 1" – 8" nominal pipe sizes.

### **Gruvlok Figure 7400 RigidLite™ Coupling**

The Figure 7400 Rigidlite Coupling from Gruvlok is specially designed to provide a rigid, locked-in pipe connection to meet the specific demands of rigid design steel pipe and copper tube systems. Fast and easy swing-over installation of the rugged lightweight housing produces a secure, rigid pipe joint. The Figure 7400 Rigidlite Coupling is UL Listed and FM Approved for 300 psi (20.7 bar) fire protection service in both wet and dry systems with roll grooved or cut grooved steel pipe prepared in accordance with Gruvlok grooving specifications. Provides rigidity in rig fire systems. The Figure 7400 Rigidlite Coupling with a DRI-SEAL™ pre-lubricated gasket is intended for use in ambient temperature fire protection systems installed in accordance with NFPA Standard 13 "Sprinkler Systems". For other applications, optional EPDM and Nitrile gaskets are furnished. Available 1" − 8" nominal pipe sizes.





### **Gruvlok Figure 7005 Roughneck™ Coupling**

Is an efficient and cost effective method of joining either plain end or beveled end pipe. Gruvlok Plain End Couplings and Fittings allow a complete piping system to be installed without any pipe end preparation. The Gruvlok Plain End Method is especially suited for repair or cut-in work, as well as new installations where rigid joints are required. The Roughneck Coupling "grippers" bite into the outside diameter of the steel pipe, providing for positive rigid joint connections. Available in 2" - 16" diameters.

## **Gruvlok Figure 7003 HingeLok™ Coupling**

Is specially designed for applications requiring a quick connection and/or disconnection of a pipe joint. The two coupling halves are hinged for ease of handling and are secured by a cam-action handle. Sizes 1" to 4" use toggle link plates and sizes 5" to 8" use a toggle bolt to attach the camaction handle to the housings. A locking pin through the handle prevents accidental opening of the coupling. The Fig. 7003 Hingelok Coupling allows working pressure ratings up to 300 psi (20.7 bar). Available with Viton and silicone gaskets for more critical services. An optional heavy-duty locking pin can be furnished on request.

Available 1" – 8" nominal pipe sizes.





# **Couplings**

#### **Gruvlok Figure 7010 Reducing Coupling**

The Figure 7010 Reducing Coupling makes it possible to directly connect two different pipe sizes, eliminating the need for two couplings and a reducing fitting. The specially designed reducing coupling gasket with a center rib assures proper positioning of the gasket and prevents the smaller pipe from telescoping into the larger during assembly. Figure 7010 Reducing Coupling allows for working pressure ratings up to 500 PSI (34.5 bar).ranges 15" of Hg. vacuum to 300 psig on standard wall steel pipe.

Available 2" – 8" nominal pipe sizes.





#### **Gruvlok Fittings for Grooved End Pipe**

Gruvlok fittings are available through 24" nominal pipe size in a variety of styles. Use the Fitting Size Table from the Gruvlok catalog to convert nominal pipe size to corresponding pipe O.D. These fittings are designed to provide minimum pressure drop and uniform strength. Refer to Flow Data in the catalog for details. Depending on styles and size, Gruvlok fittings are provided in various materials including malleable iron, forged steel or fabricated steel.

Pressure ratings of Gruvlok standard fittings conform to those of Figure 7001 Gruvlok coupling.



#### **Gruvlok Figure 7012 Flange**

Allows direct connection of Class 125 or Class 150 flanged components to a grooved piping system. The two interlocking halves of the 2" through 24" sizes of the Gruvlok Flange are hinged for ease of handling, and are drawn together by a latch bolt which eases assembly on the pipe. Precision machined bolt hole, key and mating surfaces, assure concentricity and flatness to provide exact fit-up with flanged, lug and wafer styles of pipe system equipment. A specially designed gasket provides a leak-tight seal on both the pipe and the mating flange face. The 14" through 24" sizes of the Gruvlok Flange are cast in four segments. A sleek profile gasket design allows quick and easy assembly of the Gruvlok Flange onto the pipe.

All Gruvlok Fig. 7012 Flanges have designed-in anti-rotation tines which bite into and grip the sides of the pipe grooves to provide a secure, rigid connection. The Gruvlok Fig. 7012 Flange requires the use of a metal adapter insert when used against rubber faced surfaces, wafer/lug design valves and serrated or irregular sealing surfaces.

### **Gruvlok High Pressure End Guard Fittings**

Sizes: 2" - 6"

Gruvlok End Guard Fittings are fabricated from extra heavy (XS) materials. These fittings may be used for high pressure systems or where lined or coated fittings are required. Available configurations: 90° and 45° elbows, tees, reducing tees, and crosses.





## **Gruvlok Plain-End Fittings**

Gruvlok plain end fittings are designed for use with the Fig. 7005 Roughneck Coupling only. Available in nominal pipe sizes through 8" in a variety of styles. Depending on size and configuration, fittings are either segment-welded steel or forged steel.



# Fittings



**Gruvlok Figure 7050** Standard 90° Elbow



**Gruvlok Figure 7060 Standard Tee** 



**Gruvlok Figure 7072 Concentric Reducer** 



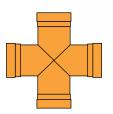
## **Material Specifications:**

- Cast Fittings:
  Ductile iron conforming to ASTM A 536 or Malleable iron conforming to ASTM A 47
- Fabricated Fittings:
  1-4" Carbon steel, Schedule 40, conforming to ASTM A53, Grade B 5-6" Carbon steel, Schedule 40 conforming to ASTM A53, Grade B 8" Carbon steel, Schedule 30, conforming to ASTM A53, Grade B
- - Rust inhibiting paint, ORANGE (Standard), RED (Optional) Hot-dipped zinc galvanized (Optional). For other coatings contact Gruvlok.




# Fittings

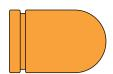




**Gruvlok Figure 7068 Cross** 



Gruvlok Figure 7074 End Cap



Gruvlok Figure 7075 Bull Plug



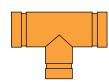
**Gruvlok Figure 7077 Swaged Nipple** 



Gruvlok Figure 7051 Standard 45° Elbow



Gruvlok Figure 7051LR Long Radius 45° Elbow



Gruvlok Figure 7061 Reducing Tee



**Gruvlok Figure 7063 Threaded Tee** 



Gruvlok Figure 7050LR Long Radius 90° Elbow



**Gruvlok Figure 7064 Reducing Threaded Tee** 



# Oil Field Couplings



#### **Carbon Steel Merchant Couplings**

Sizes 1/8" - 6"

Manufactured in accordance with ASTM specification A865. Merchant couplings in sizes ¹/8″ through 2″ are normally supplied straight tapped. Sizes 2¹/8″ and larger are taper tapped. Taper tapped standard merchant couplings in sizes ¹/8″ through 2″ are available upon request. API line pipe couplings are used in all sizes over 6″. Couplings from ¹/8″ through 2″ are dipped in rust preventative. Couplings 2¹/8″ and larger are phosphated. Galvanized full couplings are also available.

#### **JB Smith Sub & Combination Couplings**

J.B. Smith's full range of Sub-Tubing and Combination Couplings are available in regular, EUE, and round, sharp and combination threads.

Sizes 2" regular through 4" EUE

Material J-55 and N-80





### **API Line Pipe Couplings**

Sizes 1/8" - 12"

These couplings are manufactured in accordance with American Petroleum Institute Specification 5L. All sizes are taper tapped  $^3/_4$ " per foot on the diameter. Line pipe couplings in sizes  $^1/_8$ " –  $^11/_2$ " are dipped in rust preventative. Couplings in sizes 2" and larger are phosphated.





# Forged Steel Fittings and Nipples



### **Forged Steel Fittings**

Steel Pipe Fittings add an important dimension to the industry-leading line of flow control products already offered by Anvil. Anvil is a respected name and its products are well-regarded for high quality and consistency.

#### **Materials:**

The Anvil Forged Carbon Steel Fittings consist of forgings, bars, seamless pipe or tubes which conform to the requirements for melting process, chemical composition and mechanical properties of ASTM A105.

#### **Design Basis:**

ASME B16.11 - Forged fittings, socket welding and threaded.

#### **Dimensions:**

ASME B16.11, unless otherwise noted. All catalog dimensions are in inches.

#### **Threads:**

**ASME 1.20.1** 

#### **Steel Pipe Nipples**

Anvil nipples are manufactured in accordance with ASTM Specifications A733 – Welded and seamless carbon steel nipples (A53 C/W and 106 SMLS). Where possible, each nipple is identified with Anvil Trademark, Seamless or Welded indication, Pipe Schedule and Material designation. Anvil can supply special nipples pertaining to lengths, threading and finishes.





#### IPC COATINGS Scotchkote 134

A fusion bonded epoxy coating designed for internal corrosion protection of metal. Coating is resistant to hydrocarbons, acids, brines, saltwater, harsh chemicals, wastewater and other corrosive media. Also can be used in potable water services.

#### **Corvel 1660**

A fusion bonded two part epoxy coating designed for internal corrosion protection of metal. Coating is resistant to H2S, CO2, acids, harsh chemicals, brines, saltwater and other corrosive media found in the oil and gas industry.

Typical applications for the above coatings include: Production facilities where H2S is present, water floods & CO2 floods, injection wells, tank battery hookups, header systems, well head hookups, etc...

In stock coated product list available on the Anvil website www.anvilintl.com. All Anvil manufactured products available for coating as well as additional coatings available upon request.

For additional information regarding IPC (Internally Plastic Coatings) products please contact an Anvil representative."



# Pipe Hangers

Anvil's large and complete line of pipe hangers is based on over a century of experience in the industrial piping field. Anvil furnishes hangers and supports for a wide range of industrial markets, including Power, Petrochemical, Refinery, and Pulp and Paper.

Anvil's domestic manufactured pipe support product offerings include Pipe Clamps, Clevises, Structural and Concrete Attachments, Brackets, Pipe Saddles and Rollers, Slides and Anchors, and Pipe Alignment Guides. Anvil also offers capabilities in providing Special Fabrication and miscellaneous Structural Steel Fabrication.



#### **Anvil Figure 264 Pipe Stanchion**

Stanchion-type support where vertical adjustment of steel pipe is required.

#### **FEATURES:**

- Vertical adjustment of approximately 4½ inches.
- Saddle supports a broad range of pipe sizes.

### **Anvil Figure 259 Pipe Stanchion Saddle**

Cast iron stanchion saddle with steel yoke and nuts. Size range: 4 through 36 inch pipe.

#### **FEATURES:**

· U-bolt yoke provides stability



# **Anvil Figure 295 Double Bolt Pipe Clamp**

Recommended for suspension of pipe requiring insulation and where flexibility of the clamp is desirable. Size range: 3/4 through 36 inch.

#### FEATURES:

- · Accommodates up to 4" thick insulation.
- Load ratings meet ASME code requirements and are substantiated by laboratory test.

## **Anvil Figure 46 Universal Trapeze Assembly**

Trapeze assembly is to be suspended by two rods. Designed for top loading exclusively.







# Strut and Strut Fittings


# **Strut and Strut Fittings Continuous Metal Framing**

Anvil-Strut offers a complete line of continuous slot metal framing complete with channels, fittings and accessories for any framing or support problem...large or small, heavy or light.


Anvil-Strut's offering comes complete with exacting standards of research, design, engineering and manufacturing. Maximum recommended load ratings for channels have been established through testing and are based on allowable stresses applicable to strut material specifications.

Beyond the versatility that strut and strut fittings offer as a basic building material, metal framing is popular for more exotic applications such as clean rooms, satellite dish supports, x-ray supports, storage racks, theater screens, tunnel stanchions and offshore catwalks.


# The Anvil-Strut Connection, Easy as 1-2-3...



Insert the clamping nut anywhere along the continuous slot channel. A 90° clockwise turn positions the grooves and teeth in the nut with the inturned edges of the channel



The strut fitting provides the connection of channels

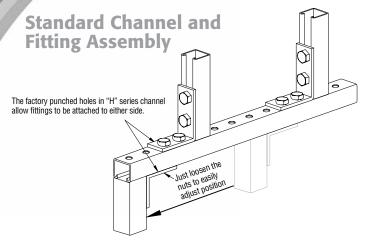


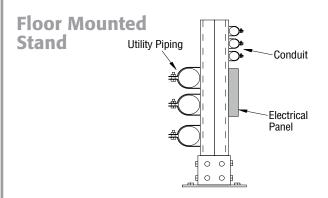
Tighten the bolt(s) to secure the connection





# Strut and Strut Fittings

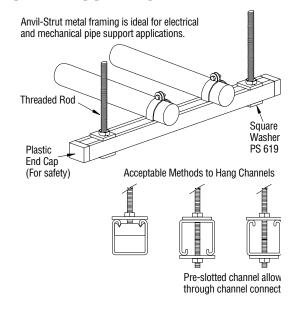


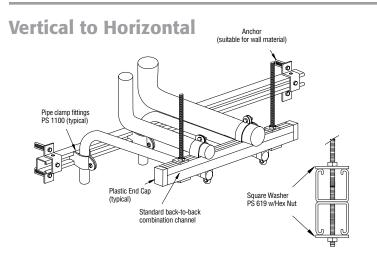


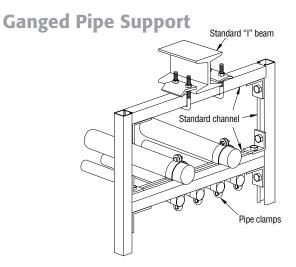
Island stands allow you to mount equipment or piping on both sides in trenches and in service isles.

# **Electric Panel Supports** Metal framing is ideal for mounting electrical or telecommunication panels. It allows you to create a floor stand, suspend panels from an overhead beam or even attach panels to adjacent structural steel. Bracing may be added for heavier load requirements.

### **Trapeze Support System**













### **Features, Advantages, Benefits**

- Standardized facility construction
- Accurate battery take-offs
- Representation on your location
- Faster retrofit turnarounds

### Applications 59

#### **Onshore Production Facilities**

- Tank batteries
- Water floods
- CO2 floods
  - Header systems54
- Gas processing

#### Offshore Rigs and Platforms

- Design layout for grooved piping
- 3 Drain systems
- ♦ Fuel/lines 36 90
- Bulk storage and delivery systems
- Air systems

Anvil's unique design services group for conceptualizing to finalizing projects.

41

Providing complete three-dimensional drawings for threaded, grooved systems applications.

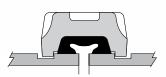


# **RUVLOK** Gasket Selection Guide

#### **Gruvlok Gasket Styles**

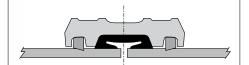
Gruvlok offers a variety of pressure responsive gasket styles. Each serves a specific function while utilizing the same basic sealing concept. Proper installation of the gasket compresses the inclined gasket lips on the pipe O.D., forming a leaktight seal. This sealing action is reinforced when the gasket is encompassed and compressed by the coupling housings. The application of internal line pressure energizes the elastometric gasket and further enhances the gasket sealing action.





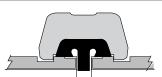
#### "C" Style

The "C" Style cross section configuration is the most widely used gasket. It is the gasket style provided as standard in many Gruvlok Couplings (Fig. 7000, 7001, 7003, 7004HPR, 7307, 7400 and 7401). Grade "E" and "T" are standard grades while other grades are available for special applications.



#### **Roughneck®**

This "C" style gasket is similar in appearance and design to the Standard gasket but is only used with Fig. 7005 Roughneck Couplings and Fig. 7305 HDPE Couplings. The Roughneck gasket is wider, which allows for minor pipe end separation as line pressure sets the grippers into the plain end pipe.



#### End Guard®

The projecting rib fits between the ends of lined pipe to prevent damage to unprotected pipe ends during coupling joint assembly.

The E.G. gasket is provided as standard with the Fig. 7004 E.G. Coupling. The E.G. gasket is available only in highmodulus Grade "T" elastomer.

#### Gasket Grade Index

STANDARD GASKETS*									
Temperature Color Grade Range Compound Code General Service Application									
E	-40°F to +230°F (-40°C to110°C)	EPDM	Green	Water, dilute acids, alkalies, salts, and many chemical services not involving hydrocarbons, oils, or gases. Excellent oxidation resistance.  NOT FOR USE WITH HYDROCARBONS					
Т	-20°F to +180°F (-29°C to 82°C)	Nitrile (Buna-N)	Orange	Petroleum products, vegetable oils, mineral oils, and air contaminated wi petroleum oils. NOT FOR USE IN HOT WATER SERVICES					
STANDARD GASKETS FOR PETROLEUM PRODUCTS*									
Temperature Color Grade Range Compound Code General Service Application				General Service Application					
0	+20°F to +300°F (-20°C to 149°C)	Fluoro Elastomer	Blue	High temperature resistance to oxidizing acids, petroleum oils, hydraulic fluids, halogenated, hydrocarbons and lubricants					

<sup>\*</sup>NOTE: Other gasket compounds and details available on request.

#### **Gasket Recommendation Listing**

PETROLEUM PRODUCTS							
Service	Gasket Grade	Service	Gasket Grade				
Crude Oil - Sour	T	JP-6, 100°F (38°C) Maximum Temp.	0				
Diesel Oil	Т	Kerosene	T				
Fuel Oil	Т	Lube Oil, to 150°F (66°C)	T				
Gasoline, Leaded	T	Motor Oil	T				
Gasoline, Unleaded*	(0)	Tar and Tar Oil	T				
Hydraulic Oil	Ť	Transmission Fluid —Type A	0				
JP-3, JP-4 and JP-5	T/O	Turbo Oil #15 Diester Lubricant	0				

Where more than one gasket grade is shown the preferred gasket grade is listed first. Where the gasket grade is shown in parentheses, Contact an Anvil Representative for an engineering evaluation and recommendation. Specify gasket grade when ordering. Use Gruvlok lubricant on gasket. Check gasket color code to be certain it is recommended for the service intended.

Unless otherwise noted, all gasket listings are based upon 100°F (38°C) maximum temperature service conditions.

For services not listed, contact an Anvil Representative for recommendations. \*Contact an Anvil Rep. for service evaluation.





#### Save time and money with fast, accurate and repeatable grooves

The Gruvlok Model 1007 and Model 3007 Roll Groovers utilize an advanced zero maintenance design for a more efficient, safer and easier roll grooving job. The hands clear design and foot switch operation allows for safe roll grooving of pipe sizes from 2" through 16" with lengths from 5" to 20 feet. Quick and simple to set-up, roll grooving is now user friendly. Call your Anvil Sales Representative for a roll grooving demonstration.

#### MODEL 1007 ROLL GROOVER



#### MODEL 3007 ROLL GROOVER



#### **Optional Equipment:**

- 2"-6" Gruvlok Advanced Copper Method Grooving Assembly with grooving rolls, M&L Adv. Copper Method Guide Roll Assembly, and a 2"-6" Universal Groove Diameter Gauge.
- 8" Gruvlok Advanced Copper Method Assembly with grooving rolls, hydraulic copper guide roll unit suitable for K, L, M, and DWV tubing, and an 8" Universal Diameter Gauge.
- 2"-6" Type K Advanced Copper Method Guide Roll Assembly
- 3"-6" Type DWV Advanced Copper Method Guide Roll Assembly
- 2"-8" Gruvlok CTS Copper System Grooving Rolls and Depth Gauges.
- 2"-12" Schedule 10 Grooving Rolls: Consisting of 2"-6" and 8"-12" roll sets.
- 14"-16" Grooving Rolls (Model 1007 only)
- Optional 230 volt, 60Hz, 15 amp, single phase electrical panel with motor is available for the 1007 Roll Groover.

#### **Features:**

- WIDE GROOVING RANGE
  - 2" thru 16" standard wall & schedule 10 steel pipe, 2" thru 12" Schedule 10S and 40S Stainless Steel and 2" thru 8" copper tube type K, L, M, and DWV. (Adv. Copper Method or CTS Copper System)
- **PIPE LENGTHS** 
  - 20' random schedule 40 (standard wall) to 5" groove by groove nipples. The shortest roll groove nipple capability in the industry; hands-clear operation.
- HANDS CLEAR GROOVING OF PIPE AND NIPPLES Enhanced operator safety provided by outboard guide roll assembly.
- ACCURATE, REPEATABLE-GROOVE DIAMETER CONTROL Simplified direct action design provides positive, repeatable, control.
- **USER FRIENDLY DESIGN** Pump location is adjustable for operator comfort and safety.

- **FAST GROOVING TIMES** 
  - Large capacity two-stage pump. Two-stage design saves time engaging pipe while providing smooth application of optimum grooving force with reduced operator effort.
- **BETTER CONTROL OF PIPE FLARE** Outboard guide roll assembly registers pipe for proper orientation.
- QUICK, EASY SETUP AND ROLL CHANGE
- **RUGGED DESIGN REQUIRES ZERO MAINTENANCE** Sealed bearings eliminate need for periodic maintenance.
- **EASE OF OPERATION** 
  - High grooving forces obtained through use of larger capability ram requires less pump effort.
- **FOOT SWITCH POWER APPLICATION**
- **OPERATOR SAFE DESIGN**





# **NAME:** Terms and Conditions

- 1. CONTROLLING PROVISIONS: These terms and conditions shall control with respect to any purchase order or sale of Seller's products. No waiver, alteration or modification of these terms and conditions whether on Buyer's purchase order or otherwise shall be valid unless the waiver, alteration or modification is specifically accepted in writing and signed by an authorized representative of Seller.
- 2. DELIVERY: Seller will make every effort to complete delivery of products as indicated on Seller's acceptance of an order, but Seller assumes no responsibility or liability, and will accept no back charge, for loss or damage due to delay or inability to deliver caused by acts of God, war, labor difficulties, accident, delays of carriers, by contractors or suppliers, inability to obtain materials, shortages of fuel and energy, or any other causes of any kind whatsoever beyond the control of Seller. Seller may terminate any contract of sale of its products without liability of any nature, by written notice to Buyer, in the event that the delay in delivery or performance resulting from any of the aforesaid causes shall continue for a period of sixty (60) days. Under no circumstances shall Seller be liable for any special or consequential damages or for loss, damage, or expense (whether or not based on negligence) directly or indirectly arising from delays or failure to give notice of delay.
- 3. WARRANTY: Seller warrants for one year from the date of shipment Seller's manufactured products to the extent that Seller will replace those having defects in materials or workmanship when used for the purpose and in the manner which Seller recommends. If Seller's examination shall disclose to its satisfaction that the products are defective, and an adjustment is required, the amount of such adjustment shall not exceed the net sales price of the defective products only and no allowance will be made for labor or expense of repairing or replacing defective products or workmanship or damage resulting from the same. Seller warrants the products which it sells of other manufacturers to the extent of the warranties of their respective makers. Where engineering design or fabrication work is supplied, Buyer's acceptance of Seller's design or of delivery of work shall relieve Seller of all further obligation, other than as expressed in Seller's product THIS IS SELLER'S SOLE WARRANTY. SELLER MAKES NO OTHER WARRANTY OF ANY KIND, EXPRESSED OR IMPLIED AND ALL IMPLIED WARRANTIES OF

- MERCHANTABILITY AND FITNESS FOR A PARTICULAR PURPOSE WHICH EXCEED SELLER'S AFORESTATED OBLIGATION ARE HEREBY DISCLAIMED BY SELLER AND **EXCLUDED FROM THIS WARRANTY. Seller** neither assumes, nor authorizes any person to assume for it, any other obligation in connection with the sale of its engineering designs or products. This warranty shall not apply to any products or parts of products which (a) have been repaired or altered outside of Seller's factory, in any manner; or (b) have been subjected to misuse, negligence or accidents; (c) have been used in a manner contrary to Seller's instructions or recommendations. Seller shall not be responsible for design errors due to inaccurate or incomplete information supplied by Buyer or its representatives.
- 4. SELLER'S LIABILITY: Seller will not be liable for any loss, damage, cost of repairs, incidental or consequential damages of any kind, whether based upon warranty (except for the obligation accepted by Seller under "Warranty" above), contract or negligence arising in connection with the design, manufacture, sale, use or repair of the products or of the engineering designs supplied to Buyer.
- 5. RETURNS: Seller cannot accept return of any products unless its written permission has been first obtained, in which case same will be credited subject to the following: (a) All material returned must, on its arrival at Seller's plant, be found to be in first-class condition; if not, cost of putting in saleable condition will be deducted from credit memoranda; (b) A handling charge deduction of twenty percent (20%) will be made from all credit memoranda issued for material returned; (c) Transportation charges, if not prepaid, will be deducted from credit memoranda.
- 6. SHIPMENTS: All products sent out will be carefully examined, counted and packed. The cost of any special packing or special handling caused by Buyer's requirements or requests shall be added to the amount of the order. No claim for shortages will be allowed unless made in writing within ten (10) days for products damaged or lost in transit should be made on the carrier, as Seller's responsibility ceases, and title passes, on delivery to the carrier.
- SPECIAL PRODUCTS: Orders covering special or non-standard products are not subject to cancellation except on such terms as Seller may specify on application.

- PRICES AND DESIGNS: Prices and designs are subject to change without notice. All prices are F. O. B. Point of Shipment, unless otherwise stated.
- 9. TAXES: The amount of any sales, excise or other taxes, if any, applicable to the products covered by this order, shall be added to the purchase price and shall be paid by Buyer unless Buyer provides Seller with an exemption certificate acceptable to the taxing authorities.
- 10. NUCLEAR PLANTS: Where the products, engineering design or fabrication is for nuclear plant applications, Buyer agrees: (a) to take all necessary steps to add Seller as an insured under the American Nuclear Insurers' (ANI)-pool and under the Mutual Atomic Energy Reinsurance Pool (MAERP) for property damage and liability insurance and if necessary steps could have been taken, but are not taken, Buyer shall hold Seller harmless against all such losses which could have been thus covered, (b) to hold Seller harmless with respect to any personal injury (or death), property damage or other loss in a nuclear incident which is caused directly or indirectly by defective design, material, or workmanship furnished by Seller and which is covered by insurance maintained by Buyer (or which could be so covered but with respect to which Buyer has elected to self-insure), and further agrees to waive subrogation by its carriers of such insurance against Seller, and (c) as to nuclear hazards for which Buyer cannot obtain insurance coverage, the liability of Seller for any personal injury (or death), property damage or other loss directly caused by defective design, material, or workmanship furnished by Seller shall not exceed the value of the material furnished by Seller at the time of the loss occurrence.
- 11. MINIMUM INVOICE: \$25.00 plus transportation.
- 12. TERMS: Cash, net 30 days unless otherwise specified.



# **BRANDS OF ANVIL INTERNATIONAL**



Anvil® product lines include malleable and cast iron fittings, unions and flanges; seamless steel pipe nipples; steel pipe couplings; universal anvilets; forged steel fittings and unions; pipe hangers and supports; threaded rod; and enaineered hangers.



The Gruvlok® product line consists of couplings for grooved and plain-end fittings, butterfly valves and check valves; flanges; pump protection components; pipe grooving tools; as well as copper and stainless steel system components.



Anvil-Strut<sup>™</sup> products include a complete line of channel in stock lengths of 10 and 20 feet, with custom lengths available upon request. A variety of fittings and accessories are also offered. All products can be ordered in an assortment of finishes and material choices including SupR-Green<sup>™</sup>, Zinc Trivalent Chromium, pre-galvanized, hot-dipped galvanized, electro-galvanized, aluminum, plain, and stainless steel.



JB Smith™ is the leading manufacturer of oil country tubular fittings, swages and bull plugs – all meeting API specifications. Offering tubing nipples, casing nipples as well as a full line of traditional line pipe and oil country threads in every schedule, JB Smith is the resource for all your oilfield needs.



Catawissa™ NACE and API approved wing unions for Standard Service are offered in non-pressure seal ends as well as threaded and butt weld, and are interchangeable with most leading union manufacturers. Fully traceable and available with complete mill certifications, Catawissa's oilfield wing union product line includes the standard ball-and-cone design plus our unique Figure 300 Flat Face design, where space and pipe line separation are a consideration.



The SPF/Anvil™ product line includes a variety of internationally sourced products such as grooved couplings, fittings and flanges, cast iron, malleable iron and ductile iron threaded fittings, steel pipe nipples, as well as o'lets.



The Merit® product line includes a variety of tee-lets, drop nipples, and steel welding flanges for fire protection applications. Most Merit products are UL/ULC Listed, FM Approved, and rated from 175 to 300 psi.



#### SEMINOLE Tubular Products

Steel pipe nipples and steel pipe couplings are manufactured in accordance with the ASTM A733 Standard Specification for Welded and Seamless Carbon Steel and Stainless Steel Pipe Nipples. Steel pipe couplings are manufactured in accordance with the ASTM A865 Standard Specification for Threaded Couplings, Steel, Black or Zinc-Coated (Galvanized) Welded or Seamless, for Use in Steel Pipe Joints. API couplings are manufactured in accordance with the API Specification for line pipe.

#### 

Canvil® manufactures low pressure hexagon reducer bushings, as well as plugs and hex caps up to 1" in diameter in various finishes including Oil Treat, Phosphate and Electro Galvanized. In addition, Canvil manufactures A105 hex or round material in class 3000 and 6000 pound, forged steel couplings and bar stock products offered as either as normalized (A105N) or non-normalized (A105) that are fully traceable for mechanicals and chemistry through our MTR program.



Anvil EPS-Engineered Pipe Supports are products used to support piping systems under thermal, seismic, and other dynamic loading conditions. The product line encompasses variable spring hangers, constant supports, sway struts and snubbers as well as standard and special design clamps. Anvil EPS brings the highest quality products and innovative engineering solutions to common and uncommon piping system problems.



#### **CORPORATE OFFICES**

110 Corporate Drive, Suite 10 Portsmouth, NH 03801

Tel: 603-422-8000 • Fax: 603-422-8033

E-mail: sales@anvilintl.com

### **CUSTOMER SERVICE CENTERS**

#### **UNITED STATES**

University Park, IL

Tel: 708-885-3000 • Fax: 708-534-5441

Toll Free: 1-800-301-2701

Irving, TX

Tel: 972-871-1206 • Fax: 972-641-8946

Toll Free: 1-800-451-4414

#### **CANADA**

Simcoe, Ontario

Tel: 519-426-4551 • Fax: 519-426-5509

#### **EUROPE AND MIDDLE EAST**

Tel: +31-53-5725570 • Fax: +31-53-5725579

International Customer Service

Tel: +1-708-885-3000 • Fax: +1-708-534-5441

#### MEXICO, PUERTO RICO AND LATIN AMERICA

International Customer Service

Tel: +1-708-885-3000 • Fax: +1-708-534-5441

### **U.S. REGIONAL DISTRIBUTION CENTERS**

#### UNIVERSITY PARK

750 Central Avenue University Park, IL 60484

#### **IRVING**

1401 Valley View Lane, Suite 150 Irving, TX 75061

#### **COLUMBIA**

800 Malleable Road Columbia, PA 17512

#### **ONTARIO**

1470 S. Vintage Avenue Ontario, CA 91761

#### **ANVIL EPS**

**Engineered Pipe Supports** Customer Service Center

160 Frenchtown Road North Kingstown, RI 02852

Tel: 401-886-3000 Fax: 401-886-3010

Toll Free: 1-877-406-3108

# additional INVENTORY LOCATIONS\*

**UNITED STATES:** Arizona, Colorado, Georgia, Indiana, Massachusetts, Minnesota, Missouri,

New York, Tennessee, Texas, Washington and Wisconsin

INTERNATIONAL: Ontario, Canada and Waalwijk, Netherlands

\*Inventory varies at locations

BUILDING CONNECTIONS THAT



















